Woori-sports Poomsae Scoring System Manual

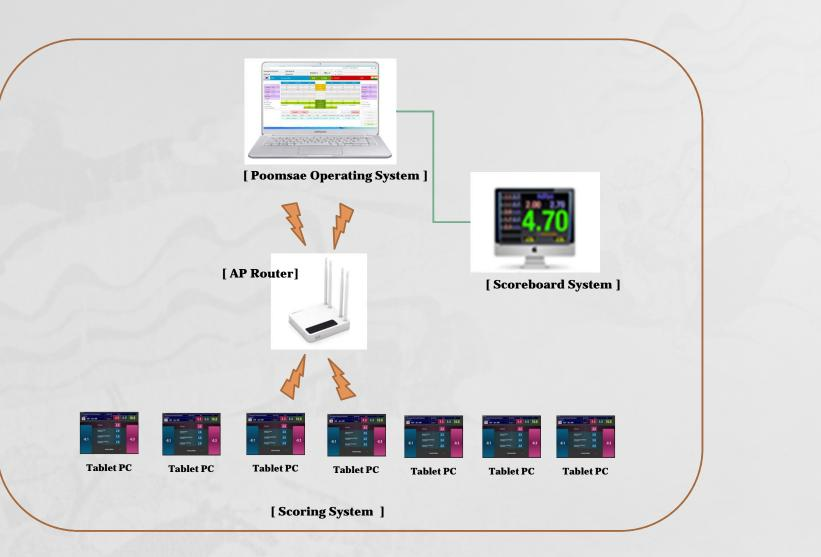


1. How to execute SPORTS About Us Kyorugi Competitions Poomsae Competitions Equipment Customer Center Program Download Contact Us Woori-sports Poomsae Scoring System Tel. +82-2-863-8322 Fax. +82-2-6937-1989 email, sales1@woorisports.co.k anual File Download (3)이름 수정한 날짜 유형 Server IP : 192.168.0.17 - enc_TKD_OP 2020-05-07 오후 3:37 응용 프로그램 36,315KB ExcelDataReader.DataSet.dll 2019-07-23 오전 10:48 응용 프로그램 확장 10KB le Setting ExcelDataReader.DataSet 2019-07-23 오전 10:48 XML 문서 4KB English O Korean ExcelDataReader.dll 2019-07-23 오전 10:48 응용 프로그램 확장 157KB Nation Flag(NOC) O Team Name ExcelDataReader 2019-07-23 오전 10:48 XML 문서 78KB Score Display Duration 3 Gracle.ManagedDataAccess.dll 2019-07-23 오전 10:48 응용 프로그램 확장 4,819KB runtime.dll 2020-05-07 오후 3:37 응용 프루그램 화장 644K TKD_OP.exe 2019-07-23 오전 10:49 XML C auratia 110 Simultaneous Start ○ B -> R -> B -> R ○ B -> B -> R -> R Error TKD_OP.pdb 2020-05-07 오후 3:23 PDB 피 ● True O False upload entries 2020-01-29 오후 3:10 Micro 7 - Court Number dge Count Cannot find dongle ete max and min Score ● by Judge O by Item aments Display Player Orde ● Chung > Hong ○ Hong > Chung naments Display Chung Score O Yes No 다시 시도(R) 취소 al OP Poomsae Setting Taegeuk 1 livec 0.5 Cancel OK Description

- ① If you download the program on USB or on Woorisports website,
 - you can execute it right away without having to install another executable file.
- ② Plug the Rockey(donle) in the laptop before execute.
 - *If you don't plug the Rockey(dongle), which is sold by Woorisports, in the laptop you're using, an error window appears.
- ③ This is properly executed screen.

2. System Diagram





3. Execute TKD_OP



이름	수정한 날짜	유형	크기
enc_TKD_OP	2020-05-07 오후 3:37	응용 프로그램	36,315KB
ExcelDataReader.DataSet.dll	2019-07-23 오전 10:48	응용 프로그램 확장	10KB
ExcelDataReader.DataSet	2019-07-23 오전 10:48	XML 문서	4KB
ExcelDataReader.dll	2019-07-23 오전 10:48	응용 프로그램 확장	157KB
ExcelDataReader	2019-07-23 오전 10:48	XML 문서	78KB
Oracle.ManagedDataAccess.dll	2019-07-23 오전 10:48	응용 프로그램 확장	4,819KB
🗟 runtime.dll	2020-05-07 오후 3:37	응용 프로그램 확장	644KB
TKD_OP.exe	2019-07-23 오전 10:49	XML Configuratio	1KB
TKD_OP.pdb	2020-05-07 오후 3:23	PDB 파일	472KB
upload entries	2020-01-29 오후 3:10	Microsoft Excel 9	37KB

4. Operating System



Recognize	d P	oomsa	e		Poomsa	e Test					10			1R	Taegeu	k 2					
Under 20					R16					Cour	rt 1		No. 1	2R	Hansu						
# • #	к	OR		Playe	er. Cho					1R		1:2	9								
				A	ccuracy	Pr	esentati	ion		Total			Tot	al	Pre	esentatior		Accuracy			
		1R	2R		3.6		5.0			8.6	Juc									1R	2R
Accuracy	v	3.666			3.9	_	5.2			9.1	Juc		_						Accuracy		
Presentati	on	4.566			3.8		4.3		_	8.1									Presentatio		
Deductio		0.0			3.6		4.4			8.0	-								Deductio	1	
Points		8.232		1	3.6		4.2			7.8	Juc	lge 5							Points		
Avg. Poin	-																		Avg. Point		
Tot.Point Outoff					18.5		23.1			41.6		otal							Tot.Point		
O Tournar	ment	5			3.666		4.566			8.232		Points							Rank Di		
 Freestyl Para Cu 				□ With		(4)-	-	+		0.0	-	uction			+		Wit	thdraw	External		
 Para Cu Para To 		ments		i hannad	walification					0.232							and the second s	qualification	🔲 Skip 2nd		
Exce	el Imp	oort Gam	ne	Draw	/ Lots	Cancel		Start	S	how Points	Next Ro	und	End		Unse	elect	Reshow	View Lo	20		
 Singel \ Ovr Ver 		on		No.	Status	N	ame		NOC	Categor	y C	livision	Phase		Team		Туре	Method		New Gar	me
	(14.2000) (14.2000)	te List		1	Gaming	Play	er. Cho		KOR	Poomsae	Test U	nder 20	R16			Recog	nized Poomsa	Cutoff	N	Update G	ame
Ovr Ip : N	/A																		1	Delete Ga	ame
192.168.0.1	1	Ch	eck	(5)																Check Ju	dge

- ① Displays game and players' information.
- 2 Displays a game score.
- ③ You can choose a type of Poomsae Competition.
- ④ You can operate a game by clicking buttons(Draw Lots, Start, Stop, Show Points, Next Round, End, Reshow Point, View Log)
- **(5)** Displays a game list.
- 6 Connects to a big screen. (both 'External Display' and 'External Display 2')
- ⑦ You can register/modify/delete the game and check rule settings and connection with judge's tablet.
- **⑧** Import the Game by Excel file.





6. Scoring System






Recognized Poomsae [Cut-off / Tournament – single]

Recognized Poo Under 20	msae/Individual N	1	Semi 1	-Final 1:30		o. 1		1-1
KOR nara . KIM	4.0 6.0	10.0		ae nd	10.0	6.0	4.(M. DAVID
0.1	4.0		Acci	iracy		4.0		
-0.1	2.0		Speed	& Power		2.0		-0.1
	2.0	Stre	ngth/Sp	eed/Rhy	/thm	2.0		
-0.3	2.0	Ex	pression	o Of Ener	rgy	2.0		-0.3
			Accurac	y Deduc	t			

Recognized Poomsae [Chung-hong]

Recognized	Poomsae/Individual M	Semi-Final	No. 1		1-1
Under 20		1 1:30	6.0	4.0	10.0
🧶 КС	OR nara. KIM	Freestyle	0.0	4.0	10.0
	Technical Skills Criteria		Pres	entation Criter	ia
1.0	Height Of Jump			Creativity	1.0
1.0	Number Of Kicks In A Jump			Harmony	1.0
1.0	Gradient Of Spins In A Spin Kick		Expres	ssion Of Energy	1.0
1.0	Performance Level Of Consecutive Kicks		Music	: Choreography	1.0
1.0	Aorobatic Actions				-0.1
1.0	Basic Movements Praoticability				-0.3

[Freestyle]



7. Operating System



	Rule Setting					
1	Language		English		O Korea	an
2	Display		• Nation Flag	g(NOC)	O Team	Name
3	Contest Duration 1 3	0 ~	Score Display	Duratio	n	3 ~
4	Tournaments Order					
Ŧ	● Simultaneous Start ○ B	-> R ->	B -> R	○ B ->	B -> R -	> R
5	Auto Show Point		● True O I	False		
6	Judge Count 5	~	Court Number			1 ~
7	Delete max and min Score		• by Judge	O by I	tem	
8	Tournaments Display Player Orde	er	● Chung > H	long O	Hong >	Chung
9	Tournaments Display Chung Sco	re	O Yes	۲	No	
10	Singal OP Poomsae Setting	[Taegeuk 1	~	yeo	× A
(1)	Display Gamjum Points (Second)		0.5	v		c
	Cance	el	ОК			

- ① You can choose a language of the system.
- ② You can choose NOC or Team Name which you would like to display on the screen.
- 3 Contest Duration will be displayed on the screen. You can choose "Score Display Duration" as well.
- **④** You can choose Tournament game type.
- **(5)** If you choose "True", the results will be displayed automatically after all judges finish scoring. If "False", an operator should click "Show Point" manually.
- **6** You can set the number of judges. You can set the court number.
- "by Judge" is the WT scoring calculation method."by Item" is the KTA scoring calculation method.
- **8** Scoreboard position of Chung and Hong during tournament.
- 9 During One by one tournament, display first Chung's score 'yes', Or display same time 'no'
- **10** Range of Poomsae draw lots
- (1) You can choose the mark second of real time display for accuracy on the screen.



8. How to operate a game

oomsae													a		Server II					-	_ X
Recognized	Poomsa	е			Poomsae	Test						```	J.	Taegeu					<u> </u>	ou (can
Inder 20				1	R16				Court	1	No	. 1	2R	Hansu					P	oon	nsae
	KOR		P	Player	r. Cho				1R		1:29		<u> </u>								
				Acc	curacy	Preser	ntation		Total			Tota	al	Pr	resentation	A	ccuracy				
	1R	2R			3.6	5	.0		8.6	pbul	4					. 43	-			1R	2R
Accuracy	3.666				3.9	5	2		9.1	Juda	e 2		M	ANUAL S	CORING (JUDGE	. 1)			Accuracy		
resentation	4.566				3.8	4	.3		8.1	Judq		Accuracy					4.0 *	P	resentation		
Deduction	0.0				3.6	4	.4		8.0		e 4	Speed & P	Power				2.0 *		Deduction		
Points	8.232				3.6	4	.2		7.8	Judq									Points		
va. Points			-									Rhythm &					2.0 *	_	Avg. Points		
ot.Points											-	Expression	of Energy				2.0 *		Tot.Points		
Cutoff Tourname	ents				18.5	23	8.1 666		41.6 8.232	Tot Avg. P					Cancel	C	Ж		Rank Displ		12
Freestyle				⊃ Withd		4.0	+	1	0.0	Deduc				+		With] External Di] External Di		1
Para Cuto Para Tour			Ē] Disqu	alification	3	+		8.232 (5)		0	5)			0	Disq	ualification		Skip 2nd R		1
Excel I	mport Gan	ne	0)	Draw	Lots	Cancel	Star		Y	Vext Rour				(7) Uns	select R	leshow	View L		R	ule Setti	ng
Singel Ve				No.	Status	Name		NOC	Category	Div	ision	Phase	1	eam	Тур	e	Method	1	1	New Gam	ne
	odate List		1	1	Gaming	Player. C	:ho	KOR	Poomsae Tes	st Und	ler 20	R16			Recognized	Poomsa	Cutoff	^	U	pdate Ga	ime
vr lp : N/A																		-	D	elete Ga	me
92.168.0.1	Ch	neck																	С	heck Jud	lge
Send to \	/ideo Serve	er																			
92.168.0.1:8	000																				

- ① If you click the [Draw Lots], randomly assigned within the range of Poomsae specified in the settings.
- 2 You can connect to a screen by clicking a check box of the [External Display] and [External Display 2]
- ③ Click the [Ready]->[Start] button to start the game. (Ready / Cancel, Start / Stop)
- (Ready : Stand-by, Cancel : Cancel the game/ Stop : Stop the game , Start : Start the game)
- ④ You can put each judge's score manually.
- (If judges score with their tablet, the background color will change to yellow.)
- (5) After score display duration is finished, please click the [Next Round] button.
- 6 Click the [End] button after final results is displayed.
- 1 You can unselect the game.
- **8** You can display the score again.
- (9) You can see results of the previous game.



8-1. How to operate a game – New Game Input

Poomsae							Server IP : 192	.168.0.29	-	Х
						1R				۷
						2R				v
	New Game I	nput								
1R Accuracy	Game Settin	g <u>3</u>	Game Info		Player 1 (Chur	ng)	Player 2 (Hong	g)	1R Iracy	2R
Presentation Peduction Points Avg. Points Tot.Points Cutoff Cutoff Para Tournaments Presetyle Para Tournaments	Court No.	Cutoff ~ 1 ~ 1 1 1 Round Only ~	Type	Individual F	Name NOC Team		Name NOC Team		tation ction nts oints oints k Display rmal Display rmal Display 2 1 2 nd Round	
Excel Import Gam Singel Version Ovr Version	16		+			[Cancel	OK	Rule Tting	
Update List Ovr Ip : N/A 192.168.0.1 Ch Send to Video Serve 192.168.0.18000	eck r	Ready Player	. KIM KO	R			Individual M	Cutoff	Update Game Delete Game Check Judge	

Description

- ① Choose a type of competition.
- 2 Click the [New Game] button.
- ③ Put information of Game Setting, game info., and Players.
- ④ Cutoff, Freestyle : Player 1(Chung) / Tournaments : Both Player 1(Chung) and Player 2(Hong)

***If you don't put players' names in the boxes and click [OK], they will be displayed "Chung" and "Hong" on the screen.

SPORTS

8-2. How to operate a game – New Game Input by Excel file

											1R						
			_								2R						
			Accuracy	Preser	ntation		Total			Total		Prese	entation	A	ccuracy		
	1R	2R	1					JL	udge 1								1
Accuracy								Ju	udge 2							Accuracy	
Presentation								Ji	udge 3							Presentation	1
Deduction						_			udge 4							Deduction	
Points			-					Ji	udge 5							Points	
Avg. Points			e			_										Avg. Points	
Tot.Points Cutoff						-			Total							Tot.Points	
 Tournament Freestyle 	s		Withdraw) (+			Avo	a. Points			+		🗌 With	draw	Rank Disp	isplay
 Para Cutoff Para Tourna 	ments		Disqualification						al Points						ualification	Skip 2nd	
Excel Im	port Gar	ne	Draw Lots	Ready	Stop	p Sł	now Points	Next R	ound	End		Unsele	ect	Reshow	View Lo	g	Rule
 Singel Version Ovr Version 			No. Status	Name		NOC	Catego	ry	Division	Phase	T	eam	Тур	e	Method		New
	ate List																Jpdate
Ovr Ip : N/A																	Delete
192.168.0.1	C	neck															Check
Send to Vid	eo Serve	r															
192.168.0.1:80	00															-	

Description

① To register the whole player list by Excel file at once, not register the each player, click the [Excel Import Game].



	2020-05-07 오후	응용 프로그램	36,315KB
ExcelDataReader.DataSet.dll	2019-07-23 오전	응용 프로그램 확장	10KB
ExcelDataReader.DataSet.xml	2019-07-23 오전	XML 문서	4KB
ExcelDataReader.dll	2019-07-23 오전	응용 프로그램 확장	157KB
ExcelDataReader.xml	2019-07-23 오전	XML 문서	78KB
Oracle.ManagedDataAccess.dll	2019-07-23 오전	응용 프로그램 확장	4,819KB
🚳 runtime.dll	2020-05-07 오후	응용 프로그램 확장	644KB
TKD_OP.exe.config	2019-07-23 오전	XML Configuratio	1KB
TKD_OP.pdb	2020-05-07 오후	PDB 파일	472KB
1 upload entries.xls	2020-01-29 오후	Microsoft Excel 9	37KB
·			

Description

① Before you can register a player list in [Excel Import Game], you must enter the player list in Excel at the bottom of executable file. The file extension for upload entries must be [xls]. If the name is another extension, an error occurs.

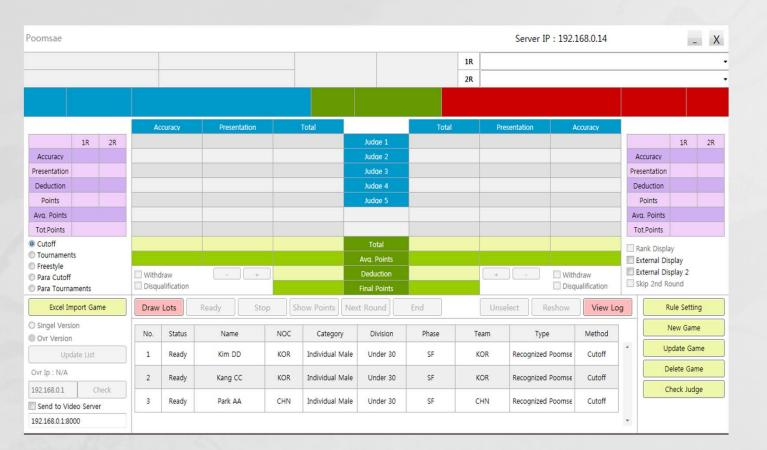
3.0.6	× ↓				_		_	upload entries.	xls [호환 모드] -	Microsoft Excel		-						- 0
· 일 홈	삽입	페이지 레이	이아웃 수식	데이터 검	토 보기 Acrobat													a 🕜 🗆 é
		R은 고딕	* 11	* フ <u>,</u> ン <u>,</u> ≡	= 😑 🛷 🗟 텍스트 1	줄 바꿈 일반		•	표준	나쁨	보통	좋음	경	고문 👘			사동 합계 * 🛃 🕅 배우기 •	
▲ ▲ 복/ 계넣기 ▼ ∛ 서·		가 가 가 *	🖽 • 🂁 • 🛓	가 내전 - 🔳	F 著 클 🛊 課 🔤 병합하고	1 가운데 맞춤 🔹 📑 🕶	% , .0 .0	28 조건부 표 서식 * 서식 *	계산	메모	설명 특	<i>네스트</i> 셀 확인	2	결된 셀	삽입 삭제	HAL M	에우기 * 정렬 및 찾기 등 이우기 * 필터 * 선택 *	
클립보드	6		글꼴	6	맞춤	15	표시 형식	지역 · 지역 ·			스타일				셸		편집	
)	2	^f *	4					(5)									
A	_	В	С	D	E	F	G	Н	Ι	J	K	L	М	N	0	Р	Q	R
Game	Co	ourt	No	Round	Туре	Category	Division	Phase	C Name	C NOC	C Team N	an H Name	H NOC	H Team Na	Column	Value	Mean	
	1	1	1	2	Recognized Poomsea	Individual Male	Under 30	SF	Kim DD	KOR	KOR				Game		1 Cutoff	
	1	1	2	2	Recognized Poomsea	Individual Male	Under 30	SF	Kang CC	KOR	KOR						2 Tourmaments	
	1	1	3	2	Recognized Poomsea	Individual Male	Under 30	SF	Park AA	CHN	CHN						3 Freestyle	6
	2	1	4	2	Recognized Poomsea	Individual Male	Under 30	R16	Lee BB	CHN	CHN	Lee BB	CHN	CHN			4 Para Cutoff	
	2	1	5	2	Recognized Poomsea	Individual Male	Under 30	R16	Kim EE	KOR	KOR	Kim EE	KOR	KOR			5 Para Tournam	ents
	2	1	6	2	Recognized Poomsea	Individual Male	Under 30	R16	Kang FF	KOR	KOR	Kang FF	KOR	KOR	Round		1 1 Round Only	7
	2	1	7	2	Recognized Poomsea	Individual Male	Under 30	R16	Park GG	CHN	CHN	Park GG	CHN	CHN			2 2 Rounds	-
	2	1	8	2	Recognized Poomsea	Individual Male	Under 30	R16	Lee HH	CHN	CHN	Lee HH	CHN	CHN	Court	1 ~ 10		8
)	2	1	9	2	Recognized Poomsea	Individual Male	Under 30	R16	Kim QQ	KOR	KOR	Kim QQ	KOR	KOR				_ 0
	2	1	10	2	Recognized Poomsea	Individual Male	Under 30	R16	Kang WW	KOR	KOR	Kang WW	KOR	KOR				
2	3	1	11	2	Freestyle Poomsae	Individual Male	Under 30	F	Park RR	CHN	CHN							
3	3	1	12	2	Freestyle Poomsae	Individual Male	Under 30	F	Lee PP	CHN	CHN							
1	3	1	13	2	Freestyle Poomsae	Individual Male	Under 30	F	Kim OO	KOR	KOR							
5	3	1	14	2	Freestyle Poomsae	Individual Male	Under 30	F	Kang 11	KOR	KOR							
6	4	1	15	2	Para Poomsea	Individual Male	Under 30	F	Park 22	CHN	CHN							
7	4	1	16	2	Para Poomsea	Individual Male	Under 30	F	Lee 33	CHN	CHN							

- ① Red ① means Game method, and you must enter the number of Poomsae Game method, which is in green ⑥ zone.
- 2 Red 2 means the court number, and you can register 1 to 10 courts like brown 8.
- ③ Red ③ means the number of the game.
- (4) Red (4) means the round of game and can be set in 1 or 2 rounds like brown \bigcirc .
- (5) Red (5) means the information of the game, which is diplayed on the screen when the game progresses.



Poomsae							Server IP : 1	192.168.0.14			-
						1R					
			🐜 열기						×		
			😡 🗸 🕨 Woorispo	orts_PMS_Score_Ver.20200507			▼ \$† Woo	risports_PMS_Sc	ore_Ver 🔎		
			구성 ▼ 새 폴더 🥤					800 🗸			
			2018		수정한 날짜	유형	크기				
	1R	2R	2019	upload entries.xls	2020-01-29 오후	Microsoft Excel 9.				1R	
Accuracy			2020.05.07			Wild ball breat b.				cy	
Presentation			Adobe Acrobat >							tion	
Deduction			MI-3753nd							on	
Points			이 News Conterence						Microsoft	5	
Avg. Points			ibeom_exe						Excel 0 2	ints	
Tot.Points			a newresource						보기에 오류 가 있으므로	nts	
Cutoff			사 폴더						가 있으므로 이 파일을		
Tournaments			🔒 Taekwondo Cont						미리 볼 수 없습니다.	isplay al Display	
Freestyle			🔋 Taekwondo Cont						2000 C 100	al Display 2	
O Para Cutoff			📕 Taekwondo Cont							nd Round	
Para Tournan	nents	_	📕 tkdgame_kta_20:								
Excel Imp	ort Gam	ne	Woorisports_PM:							Rule Sett	ting
Ornal	_		Woorisports_PM:								
 Singel versio Ovr Version 	0		🦾 겨루기프로그램 🚽							New Gar	me
			파일	이름(N): upload entries.xls				ds	•	Update G	ame
Upda	te List						3			-	
Ovr Ip : N/A							g7	(0)	취소	Delete Ga	ame
192.168.0.1	Ch	eck	<u> </u>							Check Ju	dge
Send to Vide	o Server										
192,168,0,1:800	0								-		

- ① Save the Excel entry file, then click [Excel Import Game].
- ② Click once on the Excel file you worked on.
- *** If you can't see the 'upload entries' file, make sure that the 'upload entries' file in the executable has the extension [xls].
- ③ Verify that the extension is [xls], then click [Enter] or [Open].



Description

1 This is the OP screen where the game came in.

VOORI

SPORTS



8-3. How to operate a game – Buttons

Draw	Lots	2) Ready	3) Start (Show Points	5 Next Round	6 End	7	Unselect 8 Reshow	9 View Log
No.	Status	Name	NC	C Categ	ory Divisio	n Phase	Tean	n Type	Method
1	Ready	Player. KIM	ко	R Poomsae	e Test Under a	20 R16		Individual M	Cutoff
1	Ready	Player. Park	КО	R Poomsae	e Test Under 2	20 R16		Individual F	Cutoff

- ① Click the game in a game list.
- ② If you click the [Ready] button, the screen and scoring tablet screen will change and the [Start] button will be activated.
- ③ Click the [Start] button to start the game. (Judges can score on their tablet.)
- ④ If the [Auto Show Point] is "True", the score will be displayed automatically, and if "False", click the [Show Point] button to display the score manually.
- (5) If it is 2-round game, click the [Next Round] button after finishing the first round.
- ⑥ Click the [End] button after the game is finished.
- ⑦ If you want to change the setting of the game, click the [Unselect].
- ⑧ You can display the results on the screen again.
- (9) You can see results of the previous game.



8-4. How to operate a game – Manual scoring

Poomsae													Serve	er IP : 192.1	68.0.29		_ X				
Recognized Poomsae Poomsae Test									-	1R Tae	geuk 2	2 *									
Under 20					R16			Court 1		No.	. 1	2R Har	nsu				υ.				
	KOR	2		Playe	r. Cho			1R		1:29	< <mark>C</mark>	ut-of	fmanı	ual sc	oring	>	<tournan< th=""><th>nent manu</th><th>al scor</th><th>ing></th><th></th></tournan<>	nent manu	al scor	ing>	
				A	couracy	Present	ation	Total													-1
1R 2R		3.6		5.0		8.6		Judge 1		MANUAL SCORI			SCORING (JUDGE 1)		MANUAL SCORING (JUDGE 1)		UDGE I)	0			
Accuracy												10	. 10								
Presentation	0.0		_		3.8	4.3		8.1	but Jud		Accuracy					4.0	Accuracy		4.0	× 4.0	Ľ,
Points	8.23				3.6	4.4		7.8	Jud		Speed &	Power				2.0	 Speed & Power 		2.0	× 2.0	v
Avg. Points																	2.0		=		
Tot.Points	Tot.Points									Rhythm & Tempo 2.0 🔹				 Rhythm & Tempo 	ta Rhythm & Tempo		× 2.0	× .			
 Cutoff Tourname 					18.5 23.1		1			tal	Expression Of Energy 2.0 *			Pi Expression Of Ene	Expression Of Energy		2.0 × 2.0 ×				
 Freestyle 	ents				3.666 4.566		6	CARGE CO.		Points				Tal Expression of Energy		210					
O Para Cuto				With Discu	draw ualification	-	+	0.0	Dedu	110000					1						
O Para Tour						8.232 Final Points			Cancel OK)K		Cance		OK					
	Import (Game		Draw	Lots	Cancel	Start	Show Points	Next Rou	and Ei			-		_	-				-	
 Singel Ver Ovr Version 	Singel Version			No.	Status	Name	N	OC Categor	/ Di	ivision	Phase	Team	1	Туре	Method		New Game				
-				1	Gaming	Player, Ch		OR Poomsae 1		der 20	R16			ized Poomsa	Cutoff	A.	Update Game				
1.4	Update List			1	Gaming	Player. Ci		POUllisae I	est Of		NIO		Recogni	ized Poolitisa	Cuton		Delete Game				
Ovr Ip : N/A															1						
192.168.0.1		Check	K														Check Judge				
Send to V		erver	-																		
192.108.0.1.8	0000															1251					

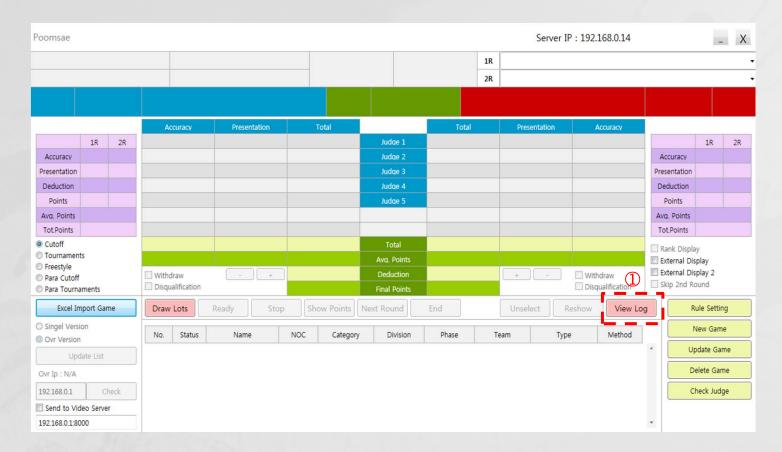
- ① Click the [judge] button.
- (If judges score with their tablet, the background color will change to yellow.)
- ② Choose a score and click the [Ok] button.

8-5. How to operate a game - Screen display

				2
Poomsae			Server IP : 192.168.0.29	X
Individual F		Court 1 No. 1	1R	1 Individual F
			2R	
KOR	Player. Lee	1R 1:30		
	Accuracy Presentation	Total To	al Presentation Accuracy	
1R 2R		Judge 1	1R	28
Accuracy Presentation		Judge 2 Judge 3	Accuracy Presentation	
Deduction		Judge 4	Deduction	
Points		Judge 5	Points	
Avg. Points			Avq. Points	3
Tot.Points			Tot.Points	
 Cutoff Tournaments 		Total Ava. Points	Rank Display	
 Freestyle Para Cutoff 	Withdraw - +	Deduction	+ - Withdraw ✓ External Display	Player. Lee 4
O Para Tournaments	Disqualification	Final Points	Disqualification Skip 2nd Round	
Excel Import Game	Draw Lots Cancel Start	Show Points Next Round End	Unselect Reshow View Log Rule Setti	g 1 1 1 1 1 1 1 1 1 1 1 1 1 1 1 1 1 1 1
Singel Version Ovr Version	No. Status Name	NOC Category Division Phase	Team Type Method New Gan	
Update List	1 Gaming Player. Lee	KOR	Individual F Freestyle	me and a second s
Ovr Ip : N/A			Delete Ga	
192.168.0.1 Check			Check Juc	
Send to Video Server				Freestyle
192.168.0.1:8000				

- ① If you click the checkbox of the [External Display], game information will be displayed on the screen.
- If you click the checkbox of the [External Display 2], real time accuracy will be displayed on the screen.
- ② You can move the screen by dragging its upper side and change the size by double-clicking it.
- ③ If scoring tablets are connected to the operating tablet, the color of the judge numbers will change to green. **If judges score with their tablet, the background color will change to yellow.

8-6. How to operate a game – View Log



Description

1 You can see results of the previous game.

8-6. How to operate a game – View Log

GAME RESULT

TIME : 2020-05-09 10:13:29

	Court	No.	Game method	Туре	Category	Division	Phase	End Time
	Noc (Chung)	Team (Chung)	Name (Chung)	Noc (Hong)	Team (Hong)	Name (Hong)	Result	
	*1R (Chung) (A/ P/ D/ Avg/ Tot)	*2R (Chung) (A/ P/ D/ Avg/ Tot)	**Total (Chung) (A/ P/ D/ Avg/ Tot)	*1R (Hong) (A/ P/ D/ Avg/ Tot)	*2R (Hong) (A/ P/ D/ Avg/ Tot)	**Total (Hong) (A/ P/ D/ Avg/ Tot)		
	1R J1(Chung)	1R J2(Chung)	1R J3(Chung)	1R J4(Chung)	1R J5(Chung)	1R J6(Chung)	1R J7 (Chung)	
	2R J1(Chung)	2R J2(Chung)	2R J3(Chung)	2R J4(Chung)	2R J5(Chung)	2R J6(Chung)	2R J7 (Chung)	
	1R J1(Hong)	1R J2(Hong)	1R J3(Hong)	1R J4(Hong)	1R J5(Hong)	1R J6(Hong)	1R J7(Hong)	
	2R J1(Hong)	2R J2(Hong)	2R J3(Hong)	2R J4(Hong)	2R J5(Hong)	2R J6(Hong)	2R J7(Hong)	
	1	1,1	Cutoff	Recognized Poomsea	Individual Male	Under 30	SF	2020050910132
	KOR	KOR	Kim DD				End	
	3.300 / 4.266 / 0.0 / 7.566 /	3.400 / 3.933 / 0.0 / 7.333 /	3.350 / 4.099 / 0.0 / 7.449 / 74.1					
Ļ	37.9	36.2						
	37.9 32 / 14 / 15 / 15	36.2 33 / 13 / 14 / 16	33 / 15 / 15 / 13	34 / 13 / 14 / 15	33 / 14 / 14 / 14			
			33 / 15 / 15 / 13 35 / 14 / 13 / 13	34 / 13 / 14 / 15 35 / 14 / 13 / 13	33 / 14 / 14 / 14 34 / 14 / 13 / 14			

Description

1

- ① The red box is an example.
- ② Please note that the first decimal point is omitted. **ex) 32/14/15/15 -> 3.2/1.4/1.5/1.5



9. How to operate a game – Scoring (Recognized Poomsae / Freestyle)



Recognized Poomsae
[Cut-off / Tournament - Single]



Recognized Poomsae [Tournament Chung-hong]

Recognized Poomsae/Individual M			ni-Final	No. 1					
Under 20		1	1:30	6.0	4.0	10	0		
🧶 КС	OR nara. KIM	Fre	estyle	0.0	4.0	10.	U i		
	Technical Skills Criteria			Pres	entation Crite	ria			
1.0	Height Of Jump				Creativit	y 1.0	(3)		
1.0	Number Of Kicks In A Jump				Harmon	y 1.0			
1.0	Gradient Of Spins In A Spin Kick			Expre	ssion Of Energ	v 1. 0			
1.0	Performance Level Of Consecutive Kicks			Musi	c Choreograph	x <u>1.0</u>	<u>,</u>		
1.0	Aorobatic Actions					-0.1			
1.0	Basic Movements Praoticability				(0	-0.3			

[Freestyle]

- ① You can deduct an accuracy score by tap the [-0.1] or [-0.3] button during the Poomsae competition.
- ② You can cancel the Accuracy score by tap [X] at the bottom.
- ③ You can put the presentation score by tap any of one in box ③.
- ④ Send the final score to the OP laptop.



10. How to operate a game – para scoring



Para Competition [Cut-off]
 Recognized Poomsae/Individual M
 Semi-Final
 No. 1
 1-1

 Under 20
 1
 1
 10.0
 6.0
 4.0
 IND

 Array KIM
 10.0
 Send
 10.0
 6.0
 4.0
 IND

 Array KIM
 2.0
 Send
 10.0
 6.0
 4.0
 IND

 2.0
 Bitance, precticability of mediuments, balance & pootpre
 2.0
 2.0
 10.0
 10.0
 10.0
 10.0
 10.0
 10.0
 10.0
 10.0
 10.0
 10.0
 10.0
 10.0
 10.0
 10.0
 10.0
 10.0
 10.0
 10.0
 10.0
 10.0
 10.0
 10.0
 10.0
 10.0
 10.0
 10.0
 10.0
 10.0
 10.0
 10.0
 10.0
 10.0
 10.0
 10.0
 10.0
 10.0
 10.0
 10.0
 10.0
 10.0
 10.0
 10.0
 10.0
 10.0
 10.0
 10.0
 10.0
 10.0
 10.0
 10.0
 10.0
 10.0
 10.0
 10.0
 10.0
 10.0
 <

Para Competition [Tournament]

Description

① Tap any of one in box ⓐ and ⓑ to score.

② After scoring all categories, send it to the OP laptop.

Thank you.

